













Vita Spa® jets were designed to heal. Think of them as your own personal masseuse waiting to work those aches and pains away. Our jets offer a variety of effects and are completely adjustable to personalize your massage. Once you experience their natural healing power, you'll be left wondering how you ever lived without them.






























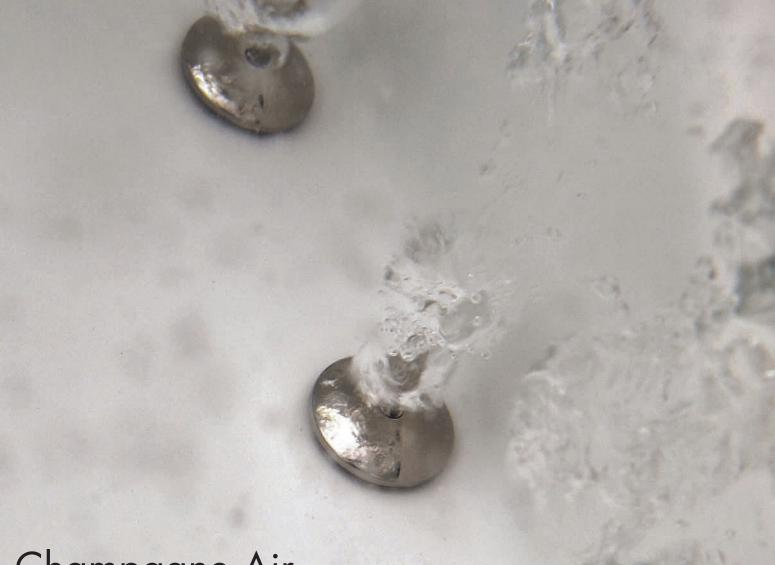












Champagne Air

Champagne Air is a softer tissue massage using bubbles to caress sensitive sore muscles, help remove toxin build up, and relax the entire body.








LIVE YOUR LIFE

Time is precious and our goal is that you enjoy every moment. Vita Spa hot tubs have been engineered for ease of use and maintenance making hot tub ownership simple.

Some features that have been designed to accomplish this range from our easy-to-use controls to our spa indicator light, appliance grade construction, Wi-Fi capability,

Northern Exposure insulation, and clean clear water filtration system.



700/500 SERIES SMART TOUCH II

The Smart Touch II control panels are easy to read and allow you to change the temperature, adjust lighting and control your massage. This control works even when wet, letting you customize your experience even after you've climbed in to your hot tub.




World's first fully electronic spa

FULLY ELECTRONIC 56 FRAME PUMP

Vita Spa® hot tubs utilize Direct Drive 56 frame pumps in all models. These are larger and more powerful than the 48 frame motors found in most spas. This eliminates mechanical switches, allowing the pumps to run longer and more energy efficient.





POWERPACK WITH M8 TECHNOLOGY

Powerpack with M8 Technology is a revolutionary new hard-ware/software platform that completely eliminates mechanical sensor switches. The M8 platform features "Smart Sensors" to accurately and reliably measure water temperature.


KNOW YOUR SPA'S HEALTH AT A GLANCE

The status indicator light is a standard feature on 700 Series hot tubs, allowing you to check the status of your hot tub without opening the cover or app. The color changes from blue to red or flashes blue or red with corresponding error codes.





Submerge yourself in purity



THE VITA SPA 700 SERIES FILTRATION SYSTEM

Our dual filtration system ensures that the maximum amount of water passes through the filters before it re-enters the spa. Filtration is driven by the powerful jet pumps, which rapidly circulate large amounts of water.



THE POWER OF OZONE AND UV, CLEANZONE® ULTRA

High quality water treatment is one of the most important features to consider when evaluating a spa. Both CleanZone and CleanZone Ultra utilize ozone to sanitize your water. CleanZone® Ultra adds UVC light, the same technology utilized in many communities around the world to purify drinking water. CleanZone® Ultra kills 99.9% of microorganisms, bacteria, viruses, and parasites, making this the perfect sanitization system for your spa.






Superior Quality

The World's First Applliance Grade Hot Tub

The steel structure design in Vita Spa® 700 and 500 series hot tubs allows for complete service of the entire structure and all mechanical parts. The spa can be serviced and brought back to factory specifications right in your backyard. We call this feature "Appliance Grade."






STEEL SUB-STRUCTURE

The Vita Spa® 700 and 500 series hot tubs have a steel frame which provides greater structural integrity than wood, as well as superior corrosion protection for a much longer life. It will not expand or contract with moisture.

The inorganic properties will never rot, warp, split or crack and eliminate worries of animal infestation or termite damage.

LIFETIME STEEL STRUCTURE WARRANTY

- 40% lighter, yet 250% stronger than traditional wood frames
- Weatherproof
- Corrosion-free

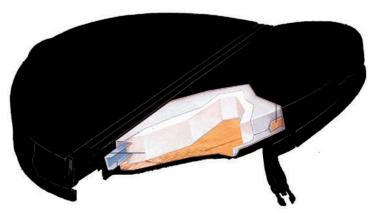


Sealed Top to Bottom

Appliance Grade Construction, Energy Efficient & Serviceable

WEATHER SHIELD COVER

WeatherShield covers are lined with our copper insulation sheet to improve heat retention. Double stitched seams for durability allow the cover to hold over 400 pounds. The outer shell is extremely weather resistant to fading while weighing about 25% less than other covers in the industry.






ABS SEALED BASE

The ABS Sealed Base is made of one-piece construction and provides a rugged foundation that seals the bottom of the spa, locking in heat and sealing out moisture.

SERVICE MADE EASY

Your Vita Spa® appliance grade hot tub can be serviced and put completely back together to factory specifications. This is not possible with conventional foam-filled hot tubs as they are extremely hard to service and are typically damaged in the process.






Built for the Toughest Environments



NORTHERN EXPOSURE® INSULATION SYSTEM

Northern Exposure® is a unique thermal barrier technology that recycles the free heat energy for more efficient heating. All four sides of the spa, plus the floor and cover are lined with copper material to reflect radiant heat energy generated from the pumps back into the spa. Heat is then absorbed by the plumbing, helping to maintain water temperature. Finally, the entire hot tub is insulated with 3M Thinsulate™. the same incredible material utilized in winter clothing. This three-layer, patented system ensures energy created by the spa stays in the spa.







Standard on 700 and 500 series only.

LIFETIME INSULATION WARRANTY

The insulation system in your new Vita Spa® hot tub is warrantied to maintain the same insulation value it had at the time of manufacturing. As you enjoy your spa over the years, you'll feel secure knowing it can be maintained at the same high level of efficiency as the day it was made.

3M and Thinsulate are trademarks of 3M.

Color Choices

ACRYLIC COLORS

The attractive interior finish of a Vita Spa comes from the continuous cast acrylic. This is superior to Ethylene "soft plastic" surfaces. The hard, non-porous surface resists stains, fading, scratches, and chemical abuse. With the look of pearl or metalescence, the extremely rugged and durable finish offers beauty and peace of mind.





EXCEL-X CABINET COLORS

Made out of a high impact composite, Excel-X[™] looks and feels like real natural wood. Excel-X is ecologically friendly, doesn't weather or stain, and is virtually maintenance free. Doesn't that make you feel better? Pecan Ridge, Resort Gray, and Modern Mocha available on 700 and 500 series.



700 SERIES

MYSTIQUE

Specs

Seating: 6-7 Occupants Size (LxWxH): 90" x 114" x 38"

229 x 290 x 96.5 cm

Weight Dry/Wet: 1229 / 5523 lbs.

557 / 2505 kg

Gals/Liters: 517 / 1958

Pumps: Pump 1 3.0Hp/6.0bHp, 2Sp

Pump 2 3.0Hp/6.0bHp, 2Sp Pump 3 3.0Hp/6.0bHp, 1Sp

Voltage/Amps: N.A. 240V/50A/60A, Export 1x30A/35A

Jets: 57

Features

AquaGlo®
Illuminated Contoured Pillow
Aurora Beverage Coasters
•

Aurora Cascade Water Features 4
Illuminated Control Valves

Champagne Air[™] (20 air jets) Blower 1.5Hp, 1Sp

Excel-X® Cabinet (Simulated Wood)

Freeze Protection •

Perma-Shield[™] Bottom Pan
Premier Styled Cover
•

Halo Pro-Loc[™] Stainless Steel Jets •

Steel Frame

Northern Exposure® Insulation System
SmartTouch2 Controls
•

Options

24-Hour Circ Pump •

CleanZone®

CleanZone® Ultra Dual Sanitization •

Exercise Equipment •

Vita Tunes™

Pedestal Lights

•

Dealer Installed Option

Upgrade Illuminated Jet Package



Cabinet Colors

Pecan Modern Resort Ridge Mocha Gray

Shall Color

Silver Tuscan Midnight Marble Sun Canyon Specifications and styling subject to change. Shown with simulated AquaGlo accents.

RENDEZVOUS

Specs

Seating: 6-7 Occupants Size (LxWxH): 92" x 92" x 38"

 $234 \times 234 \times 96.5$ cm

Weight Dry/Wet: 1170 / 4877 lbs.

531 / 2189 kg

Gals/Liters: 441 / 1668

Pumps: Pump 1 3.0Hp/6.0bHp, 2Sp

Pump 2 3.0Hp/6.0bHp, 2Sp Pump 3 3.0Hp/6.0bHp, 1Sp

Voltage/Amps: N.A. 240V/50A/60A, Export 1x30A/35A

Jets: 78

Features

AquaGlo®

Illuminated Contoured Pillow

Aurora Beverage Coasters

•

Aurora Cascade Water Features 4
Illuminated Control Valves
•

Excel-X® Cabinet (Simulated Wood)

Freeze Protection

• Excel-X® Cabinet (Simulated Wood)
• Freeze Protection

Perma-Shield™ Bottom Pan •

Premier Styled Cover

Halo Pro-Loc[™] Stainless Steel Jets

Steel Frame

Northern Exposure® Insulation System •

SmartTouch2 Controls

Options

Champagne Air™ (20 air jets) •

Blower 1.5Hp, 1Sp

24-Hour Circ Pump

CleanZone®

CleanZone® Ultra Dual Sanitization

Vita Tunes™

Pedestal Lights

Dealer Installed Option

Upgrade Illuminated Jet Package

Specifications and styling subject to change. Shown with simulated AquaGlo accents and optional stereo.

Cabinet Colors Pecan Modern Resort Ridge Mocha Gray Silver Glacier Smokey Tuscan Midnight Storm Canyon Clouds

700 SFRIFS

CABARET

Specs

Seating: 6-7 Occupants Size (LxWxH): 92" x 92" x 38"

 $234 \times 234 \times 96.5$ cm

Weight Dry/Wet: 1100 / 4672 lbs.

499 / 2119 kg

Gals/Liters: 430 / 1629

Features

AquaGlo®
Illuminated Contoured Pillow
Aurora Beverage Coasters
Aurora Cascade Water Features

4

Illuminated Control Valves

Excel-X® Cabinet (Simulated Wood)

•

Freeze Protection

Perma-Shield™ Bottom Pan

Premier Styled Cover

Halo Pro-Loc[™] Stainless Steel Jets •

Steel Frame

Northern Exposure® Insulation System

SmartTouch2 Controls

Options

Champagne Air™ (10 air jets)

Blower 1.5Hp, 1Sp

24-Hour Circ Pump

CleanZone® Ultra Dual Sanitization

Vita Tunes™

Pedestal Lights

Dealer Installed Option

Upgrade Illuminated Jet Package

Pumps: Pump 1 3.0Hp/6.0bHp, 2Sp

Pump 2 3.0Hp/6.0bHp, 2Sp Pump 3 3.0Hp/6.0bHp, 1Sp

Voltage/Amps: N.A. 240V/50A/60A, Export 1x30A/35A

Jets: 62



Specifications and styling subject to change. Shown with simulated AquaGlo accents.

Cabinet Colors

Pecan Modern Resort Ridge Mocha Gray Shell Colo

Glacier Smokey Mountain Mountain Tuscan Sun Midnight Canyon Storm Clouds

RIVIERA

Specs

Seating: 6-7 Occupants Size (LxWxH): 92" x 92" x 38"

 $234 \times 234 \times 96.5$ cm

Weight Dry/Wet: 1143 / 4626 lbs.

518 / 2096 kg

Gals/Liters: 419 / 1586

Features

AquaGlo®
Illuminated Contoured Pillow

Aurora Beverage Coasters

Aurora Cascade Water Features

Illuminated Control Valves

•

Excel-X® Cabinet (Simulated Wood)

Freeze Protection

Perma-Shield™ Bottom Pan •

Premier Styled Cover

Halo Pro-Loc™ Stainless Steel Jets
Steel Frame

Northern Exposure® Insulation System

SmartTouch2 Controls

Options

Champagne Air™ (14 air jets)
Blower 1.5Hp, 1Sp

24-Hour Circ Pump

CleanZone®

CleanZone® Ultra Dual Sanitization

Vita Tunes™ Pedestal Lights

Dealer Installed Option

Upgrade Illuminated Jet Package

Pumps: Pump 1 3.0Hp/6.0bHp, 2Sp

Pump 2 3.0Hp/6.0bHp, 2Sp Pump 3 3.0Hp/6.0bHp, 1Sp

Voltage/Amps: N.A. 240V/50A/60A, Export 1x30A/35A

Jets: 61



Specifications and styling subject to change. Shown with simulated AguaGlo accents and optional stereo.

Cabinet Colors Pecan Modern Resort Ridge Mocha Gray Silver Glacier Smokey Tuscan Midnight Storm Canyon Clouds

700 SFRIFS

VIVRE

Specs

Seating: 6 Occupants Size (LxWxH): 92" x 92" x 38"

 $234 \times 234 \times 96.5$ cm

Weight Dry/Wet: 1160 / 4862 lbs.

526 / 2205 kg

Gals/Liters: 446 / 1688

Features

AquaGlo® •

Illuminated Contoured Pillow

Aurora Beverage Coasters

•

Aurora Cascade Water Features 4
Illuminated Control Valves

Excel-X® Cabinet (Simulated Wood)

Freeze Protection

Perma-Shield™ Bottom Pan •

Premier Styled Cover •

Halo Pro-Loc™ Stainless Steel Jets •

Steel Frame •

Northern Exposure® Insulation System

SmartTouch2 Controls

•

Options

Champagne Air™ (14 air jets) Blower 1.5Hp, 1Sp

24-Hour Circ Pump

CleanZone®

CleanZone® Ultra Dual Sanitization •

Vita Tunes[™] • Pedestal Lights •

Dealer Installed Option

Upgrade Illuminated Jet Package

Pumps: Pump 1 3.0Hp/6.0bHp, 2Sp

Pump 2 3.0Hp/6.0bHp, 2Sp Pump 3 3.0Hp/6.0bHp, 1Sp

Voltage/Amps: N.A. 240V/50A/60A, Export 1x30A/35A

Jets: 61



Specifications and styling subject to change. Shown with simulated AquaGlo accents and optional stereo.

Cabinet Colors Pecan Modern Resort Ridge Mocha Gray Silver Glacier Smokey Tuscan Midnight Storm Canyon Clouds



500 SERIES

GRAND

Specs

Seating: 6-7 Occupants Size (LxWxH): 92" x 92" x 38"

 $234 \times 234 \times 96.5$ cm

Weight Dry/Wet: 893 / 4208 lbs.

405 / 1909 kg 399 / 1512

Gals/Liters: 399 / 1512

Features

AquaGlo®
Illuminated Contoured Pillow
•

Aurora Beverage Coasters •

Aurora Cascade Water Features 2 Illuminated Control Valves •

Excel-X® Cabinet (Simulated Wood) •

Freeze Protection

Perma-Shield™ Bottom Pan •

Premier Styled Cover
Halo Pro-Loc™ Stainless Steel Jets
•

Steel Frame

Northern Exposure® Insulation System •

SmartTouch2 Controls

Options

Champagne Air™ (10 air jets)

Blower 1.5Hp, 1Sp

24-Hour Circ Pump

CleanZone®

CleanZone® Ultra Dual Sanitization Vita Tunes™

Dealer Installed Option

Upgrade Illuminated Jet Package

Pumps: Pump 1 3.0Hp/6.0bHp, 2Sp

Pump 2 3.0Hp/6.0bHp, 2Sp

Voltage/Amps: N.A. 240V/40A/60A, Export 1x25A/30A

Jets: 50



Specifications and styling subject to change. Shown with simulated AquaGlo accents and optional stereo.

Cabinet Colors Pecan Modern Resort Gray Silver Glacier Smokey Tuscan Midnight Storm Canyon Clouds Marble Mountain Sun Canyon Clouds

ENVIE

Specs

Seating: 5-6 Occupants Size (LxWxH): 92" x 92" x 38"

 $234 \times 234 \times 96.5$ cm

Weight Dry/Wet: 889 / 4082 lbs.

403 / 1852 kg

Gals/Liters: 385 / 1456

Features

AquaGlo®
Illuminated Contoured Pillow
•

Aurora Beverage Coasters •

Aurora Cascade Water Features 2
Illuminated Control Valves •

Excel-X® Cabinet (Simulated Wood) •

Freeze Protection •

Perma-Shield™ Bottom Pan
Premier Styled Cover
•

Halo Pro-Loc[™] Stainless Steel Jets •

Steel Frame •

Northern Exposure® Insulation System

SmartTouch2 Controls

Options

Champagne Air[™] (10 air jets) • Blower 1.5Hp, 1Sp

24-Hour Circ Pump

CleanZone®

CleanZone® Ultra Dual Sanitization

Vita Tunes[™] •

Dealer Installed Option

Upgrade Illuminated Jet Package

Pumps: Pump 1 3.0Hp/6.0bHp, 2Sp

Pump 2 3.0Hp/6.0bHp, 2Sp

Voltage/Amps: N.A. 240V/40A/60A, Export 1x25A/30A

Jets: 54



Specifications and styling subject to change. Shown with simulated AquaGlo accents and optional stereo.

Cabinet Colors Pecan Modern Resort Gray Silver Glacier Smokey Tuscan Midnight Storm Canyon Clouds Marble Mountain Sun Canyon Clouds

500 SERIES

SALON

Specs

Seating: 5 Occupants Size (LxWxH): 92" x 92" x 38"

 $234 \times 234 \times 96.5$ cm

Weight Dry/Wet: 952 / 4345 lbs.

432 / 1971 kg

Gals/Liters: 409 / 1547

Features

AquaGlo®
Illuminated Contoured Pillow
•

Aurora Beverage Coasters •

Aurora Cascade Water Features 2
Illuminated Control Valves •

Excel-X® Cabinet (Simulated Wood)

Freeze Protection

Perma-Shield™ Bottom Pan •

Premier Styled Cover •

Halo Pro-Loc™ Stainless Steel Jets •

Steel Frame •

Northern Exposure® Insulation System •

SmartTouch2 Controls

Options

Champagne Air[™] (10 air jets) • Blower 1.5Hp, 1Sp

24-Hour Circ Pump

CleanZone® '

CleanZone® Ultra Dual Sanitization Vita Tunes™

Dealer Installed Option

Upgrade Illuminated Jet Package

Pumps: Pump 1 3.0Hp/6.0bHp, 2Sp

Pump 2 3.0Hp/6.0bHp, 2Sp

Voltage/Amps: N.A. 240V/40A/60A, Export 1x25A/30A

Jets: 53



Specifications and styling subject to change. Shown with simulated AquaGlo accents and optional stereo.

Cabinet Colors Pecan Modern Resort Gray Nocha Gray Silver Glacier Smokey Tuscan Midnight Storm Canyon Clouds

MONARQUE

Specs

Seating: 6-7 Occupants Size (LxWxH): 83" x 83" x 38"

 $211 \times 211 \times 96.5$ cm

Weight Dry/Wet: 776 / 3388 lbs.

352 / 1537 kg

Gals/Liters: 314 / 1189

Features

AquaGlo®

Illuminated Contoured Pillow

•

Aurora Beverage Coasters •

Aurora Cascade Water Features 2

Illuminated Control Valves •

Excel-X® Cabinet (Simulated Wood) •

Freeze Protection
Perma-Shield™ Bottom Pan

Premier Styled Cover

Halo Pro-Loc™ Stainless Steel Jets •

Steel Frame •

Northern Exposure® Insulation System •

SmartTouch2 Controls

Options

Champagne Air™ (10 air jets) •

Blower 1.5Hp, 1Sp

24-Hour Circ Pump CleanZone®

CleanZone® Ultra Dual Sanitization

Vita Tunes™

Dealer Installed Option

Upgrade Illuminated Jet Package

Pumps: Pump 1 3.0Hp/6.0bHp, 2Sp

Pump 2 3.0Hp/6.0bHp, 2Sp

Voltage/Amps: N.A. 240V/40A/60A, Export 1x25A/30A

Jets: 49



Specifications and styling subject to change.
Shown with simulated AquaGlo accents and optional stereo.

Cabinet Colors Pecan Modern Resort Gray Silver Glacier Smokey Tuscan Midnight Storm Clouds Mountain Sun Canyon Clouds

500 SFRIFS

PRESTIGE

Specs

Seating: 5-6 Occupants Size (LxWxH): 83" x 83" x 38"

211 x 211 x 96.5 cm

Weight Dry/Wet: 853 / 3424 lbs.

387 / 1553 kg 307 / 1162

Gals/Liters: 307 / 1162

Features

AquaGlo®
Illuminated Contoured Pillow
•

Aurora Beverage Coasters

Aurora Cascade Water Features

2

Illuminated Control Valves

•

Excel-X® Cabinet (Simulated Wood)

Freeze Protection

Perma-Shield™ Bottom Pan •

Premier Styled Cover
Halo Pro-Loc™ Stainless Steel Jets
•

Steel Frame

Northern Exposure® Insulation System •

SmartTouch2 Controls

Options

Champagne Air™ (10 air jets)

Blower 1.5Hp, 1Sp

24-Hour Circ Pump

CleanZone®

CleanZone® Ultra Dual Sanitization Vita Tunes™

Dealer Installed Option

Upgrade Illuminated Jet Package

Pumps: Pump 1 3.0Hp/6.0bHp, 2Sp

Pump 2 3.0Hp/6.0bHp, 2Sp

Voltage/Amps: N.A. 240V/40A/60A, Export 1x25A/30A

Jets: 52



Specifications and styling subject to change. Shown with simulated AguaGlo accents and optional stereo.

Cabinet Colors Pecan Modern Resort Gray Silver Glacier Smokey Tuscan Midnight Storm Canyon Clouds

JOLI

Specs

Seating: 4 Occupants Size (LxWxH): 82" x 69.5" x 32"

 $208 \times 177 \times 81 \text{ cm}$

Weight Dry/Wet: 697 / 2685 lbs.

316 / 1218 kg

Gals/Liters: 239 / 906

Features

AquaGlo®
Illuminated Contoured Pillow
•

Aurora Beverage Coasters

Aurora Cascade Water Features 2
Illuminated Control Valves •

Excel-X® Cabinet (Simulated Wood) •

Freeze Protection •

Perma-Shield™ Bottom Pan •

Premier Styled Cover

Halo Pro-Loc™ Stainless Steel Jets
Steel Frame
•

Northern Exposure® Insulation System •

SmartTouch2 Controls •

Options

Champagne Air™ (10 air jets)
Blower 1.5Hp, 1Sp

24-Hour Circ Pump CleanZone®

Clean∠one® Vita Tunes™

Dealer Installed Option

Upgrade Illuminated Jet Package

Pumps: Pump 1 3.0Hp/6.0bHp, 2Sp

Pump 2 3.0Hp/6.0bHp, 2Sp

Voltage/Amps: N.A. 240V/40A/60A, Export 1x25A/30A

Jets: 44



Specifications and styling subject to change. Shown with simulated AquaGlo accents and optional stereo.

Cabinet Colors Pecan Modern Resort Silver Glacier Mountain Sun Canyon Clouds Marble Mountain Sun Canyon Clouds

500 SERIES

TRIO

Specs

Seating: 3 Occupants Size (LxWxH): 66" x 83" x 30"

 $168 \times 211 \times 76 \text{ cm}$

Weight Dry/Wet: 578 / 2196 lbs.

262 / 996 kg 195 / 738

Gals/Liters: 195 / 738

Features

AquaGlo®

Illuminated Contoured Pillow

Aurora Beverage Coasters

•

Illuminated Control Valves •

Excel-X® Cabinet (Simulated Wood) •

Freeze Protection •

Perma-Shield™ Bottom Pan •

Premier Styled Cover
Halo Pro-Loc™ Stainless Steel Jets
•

Steel Frame

Northern Exposure® Insulation System •

SmartTouch2 Controls

Options

Champagne Air™ (10 air jets)
Blower 1.5Hp, 1Sp

24-Hour Circ Pump

CleanZone® •

CleanZone® Ultra Dual Sanitization •

Dealer Installed Option

Upgrade Illuminated Jet Package

Pumps: Pump 1 3.0Hp/6.0bHp, 2Sp

Voltage/Amps: N.A. 240V/40A/50A, Export 1x15A

Jets: 20



Specifications and styling subject to change. Shown with simulated AquaGlo accents.

Cabinet Colors Pecan Modern Resort Gray Silver Glacier Smokey Tuscan Midnight Storm Canyon Clouds



LUXE

Specs

Seating: 6-7 Occupants Size (LxWxH): 91" x 91" x 38"

 $231 \times 231 \times 96.5 \text{ cm}$

Weight Dry/Wet: 915 / 4755 lbs.

415 / 2157 kg

Gals/Liters: 463 / 1751

Features

Contoured Pillow
Aurora Beverage Coasters
Aurora Cascade Water Features
Illuminated Control Valves
LED Interior Light
Excel-X® Cabinet (Simulated Wood)
Freeze Protection
Perma-Shield™ Bottom Pan
Premier Styled Cover
Halo Pro-Loc™ Stainless Steel Jets
Vital Energy Insulation System

Options

Champagne Air™ (10 air jets)
Blower 1.5Hp, 1Sp
24-Hour Circ Pump
CleanZone®
CleanZone® Ultra Dual Sanitization
Vita Tunes™

Specifications and styling subject to change. Shown with optional stereo.

VITAL ENERGY INSULATION

The Vital Energy Insulation System features eco-friendly recycled insulation. Made from recycled natural fiber, approved by the U.S. Green Building Council.



Pumps North America (N.A.):

Pump 1 2.5Hp/5.0bHp, 2Sp Pump 2 2.5Hp/5.0bHp, 2Sp

Pump 1 2.0Hp/4.0bHp, 2Sp

Pump 2 2.0Hp/4.0bHp, 2Sp N.A. 240V/40A/60A, Export 1x25A

Jets: 43

Voltage/Amps:

Export:



SENSATION

Specs

Seating: 6 Occupants Size (LxWxH): 91" x 91" x 38"

 $231 \times 231 \times 96.5 \text{ cm}$

Weight Dry/Wet: 887 / 4358 lbs.

402 / 1977 kg

Gals/Liters: 418 / 1583

Features

Contoured Pillow

Aurora Beverage Coasters

Aurora Cascade Water Features

Illuminated Control Valves

LED Interior Light •

Excel-X® Cabinet (Simulated Wood) Freeze Protection

Perma-Shield™ Bottom Pan •

Premier Styled Cover

Halo Pro-Loc[™] Stainless Steel Jets
Vital Energy Insulation System
•

Options

Champagne Air™ (10 air jets)
Blower 1.5Hp, 1Sp
24-Hour Circ Pump
CleanZone®
CleanZone® Ultra Dual Sanitization
Vita Tunes™

Specifications and styling subject to change. Shown with optional stereo.

Pumps North America (N.A.):

Pump 1 2.5Hp/5.0bHp, 2Sp Pump 2 2.5Hp/5.0bHp, 2Sp

Export: Pump 1 2.0Hp/4.0bHp, 2Sp Pump 2 2.0Hp/4.0bHp, 2Sp

Voltage/Amps: N.A. 240V/40A/60A, Export 1x25A



ELEGANT

Specs

Seating: 5 Occupants Size (LxWxH): 78.5" x 83" x 37"

200 x 211 x 94 cm

Weight Dry/Wet: 791 / 3539 lbs.

359 / 1605 kg

Gals/Liters: 331 / 1253

Features

Contoured Pillow •

Aurora Beverage Coasters

Aurora Cascade Water Features

2

Illuminated Control Valves •

LED Interior Light

Excel-X® Cabinet (Simulated Wood)

Freeze Protection •

Sealed "All Climate" Base
Premier Styled Cover
•

Halo Pro-Loc[™] Stainless Steel Jets
Vital Energy Insulation System
•

Options

Champagne Air™ (10 air jets)
Blower 1.5Hp, 1Sp
24-Hour Circ Pump
CleanZone®
Vita Tunes™

Specifications and styling subject to change. Shown with optional stereo.

Pumps North America (N.A.):

Pump 1 2.5Hp/5.0bHp, 2Sp

Pump 2 2.5Hp/5.0bHp, 2Sp

Export: Pump 1 2.0Hp/4.0bHp, 2Sp Pump 2 2.0Hp/4.0bHp, 2Sp

Voltage/Amps: N.A. 240V/40A/60A, Export 1x25A



INTRIGUE

Specs Seating: 5 Occupants 78.5" x 83" x 37" Size (LxWxH):

200 x 211 x 94 cm

Weight Dry/Wet: 767 / 3515 lbs.

348 / 1594 kg

331 / 1253 Gals/Liters:

Features

Contoured Pillow Aurora Beverage Coasters

Aurora Cascade Water Features

Illuminated Control Valves LED Interior Light

Excel-X® Cabinet (Simulated Wood)

Freeze Protection Sealed "All Climate" Base

Premier Styled Cover

Halo Pro-Loc[™] Stainless Steel Jets Vital Energy Insulation System

Options

Vita Tunes™

Champagne Air™ (10 air jets) Blower 1.5Hp, 1Sp 24-Hour Circ Pump CleanZone®

Specifications and styling subject to change. Shown with optional stereo.

Pumps North America (N.A.):

Pump 1 3.0Hp/6.0bHp, 2Sp

Pump 1 2.0Hp/4.0bHp, 2Sp Export:

Voltage/Amps: N.A. 240V/40A/50A, Export 1x15A





AMOUR

Specs Seating:

Seating: 2 Occupants Size (LxWxH): 72" x 72" x 33"

 $183 \times 183 \times 84 \text{ cm}$

Weight Dry/Wet: 572 / 2216 lbs.

259 / 1005 kg

Gals/Liters: 198 / 750

Features

Contoured Pillow

Aurora Beverage Coasters

LED Interior Light

Excel-X® Cabinet (Simulated Wood)

Freeze Protection

Perma-Shield™ Bottom Pan

Premier Styled Cover

Halo Pro-Loc™ Stainless Steel Jets

Vital Energy Insulation System

Options

CleanZone®

Specifications and styling subject to change.

Pumps North America (N.A.):


Pump 1 2.5Hp/5.0bHp, 2Sp

Export: Pump 1 2.0Hp/4.0bHp, 2Sp

Voltage/Amps: N.A. 240V/30A/40A, Export 1x15A







100 SERIES

IMAGE

Specs Seating: 4 Occupants Size (LxWxH): 82" x 69" x 32"

208 x 175 x 81 cm

Weight Dry/Wet: 618 / 2586 lbs.

280 / 1173 kg

237 / 897 Gals/Liters:

Features

Aurora Beverage Coasters

LED Interior Light

Excel-X® Cabinet (Simulated Wood)

Freeze Protection

Sealed "All Climate" Base

Premier Styled Cover

Halo Pro-Loc™ Stainless Steel Jets

Vital Energy Insulation System

Options

CleanZone®

Dealer Installed Option

15ft, 15A Cord

Specifications and styling subject to change.

Pumps North America (N.A.):

Pump 1 1.5Hp/3.0bHp, 2Sp

Pump 1 2.0Hp/4.0bHp, 2Sp Export:

N.A. 240V/30A/40A, Voltage/Amps:

120V/15A/30A with GFCI cord (3wire)

Export 1x10A

22 Jets:



Cabinet Colors

Pecan Mocha Gray **Shell Colors**

Silver Marble Glacier Smokey Mountain

Tuscan Sun

Midnight Canyon

VOEUX

Specs

Seating: 5 Occupants Size (LxWxH): 84" x 74" x 34"

213 x 188 x 86 cm

Weight Dry/Wet: 635 / 2884 lbs.

288 / 1308 kg

Gals/Liters: 271 / 1026

Features

Aurora Beverage Coasters

LED Interior Light

Excel-X® Cabinet (Simulated Wood)

Freeze Protection

Sealed "All Climate" Base

Premier Styled Cover

Halo Pro-Loc™ Stainless Steel Jets

Vital Energy Insulation System

•

Options

15ft, 15A Cord

CleanZone®
Dealer Installed Option

Specifications and styling subject to change.

Pumps North America (N.A.):

Pump 1 1.5Hp/3.0bHp, 2Sp

Export: Pump 1 2.0Hp/4.0bHp, 2Sp

Voltage/Amps: N.A. 240V/30A/40A,

120V/15A/30A with GFCI cord (3wire)

Export 1x10A

Jets: 27



Cabinet Colors

Pecan Mocha Gray

Shell Colors

Silver Glacier Smokey Tuscan Midnight Storm Marble Mountain Mountain Sun Canyon Clouds





AQUAGLO®

COLOR THERAPY

Lights in your hot tub direct your mood based on the color, and your Vita Spa® has every option. While warm colors can stimulate increased circulation, appetite, and energy, cool colors are known to reduce stress and anxiety while promoting relaxation and the feeling of clarity.



ILLUMINATED CUP HOLDERS

A comforting dip with your favorite beverage is the perfect combination. Vita Spa's Illuminated beverage holders add to the soothing light show.




AURORA CASCADES

A true illuminated laminar stream of water providing a soothing visual and sound effect.

NEW ILLUMINATED JETS PACKAGE

Illuminated jets are the newest dealer installed option that has been added to the AquaGlo lighting package. Major jetting arrays can be lit and controlled along with the other lighted features right from the control panel adding to your experience.




ILLUMINATED CONTROLS

Diverter valves are illuminated for easy use at night and distinction from the non-lit air control valves along the rail.



ILLUMINATED PILLOWS

Illuminated Contoured Pillow cradles your head for complete comfort.





Superior Sound

VITA TUNES

Our Bluetooth Music System is both waterproof and corrosion resistant, with speakers tha boast a crisp, clear sound for true music fidelity. The state-of-the-art Bluetooth technology puts the music at your fingertips. Enjoy your favorite artists and playlists anytime with this easy to use music system.





